# What is a long term ventilation referral form?



What is the Long Term Ventilation care type



The Long Term Ventilation care type is for patients who are invasively ventilated with a tracheostomy in place for at least 14 days and medically stable for the past 7 days. Please view 'How do I complete a referral?' for more details on completing a referral.

#### Client Details (1)

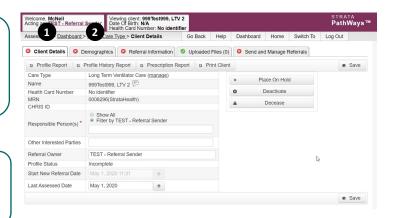
Includes a summary of key information about the referral form, such as Patient name, MRN and responsible person (s) for the referral. This is a standard tab across all referral care types.

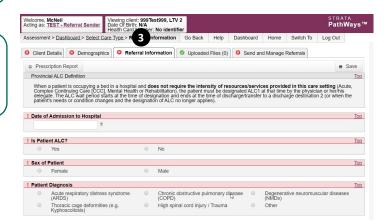
#### **Demographics (2)**

Includes relevant information identifying the patient. This is a standard tab across all referral care types.

#### **Referral Information (3)**

Contains all necessary questions in relation to the patient referral including patient's current status.



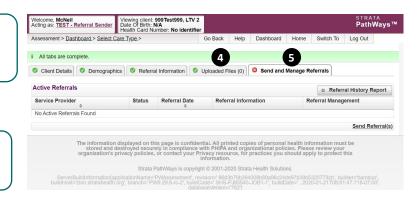


### **Uploaded Files (4)**

Any supporting documentation for the referral can be attached here.

## Send/Manage Referrals (5)

Includes current referrals associated with the patient and functionalities to send the referral.



# What is a long term care ventilation referral form?



### Send/Manage Referrals (6)

Clicking on the Send Referrals will bring up the Service Provider selection page. Users can select the Hub to send the referral.



### **Selecting Service Provider (7)**

On the Service Provider selection screen, users can select the LTVC Hub and then Send Referrals.

