Resource Matching & Referral Release 9.29—Sender

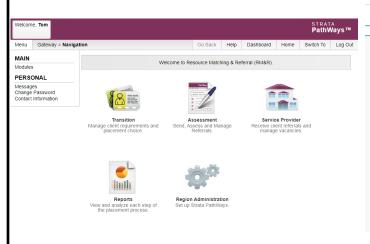


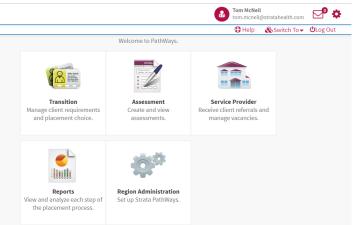
General Information:

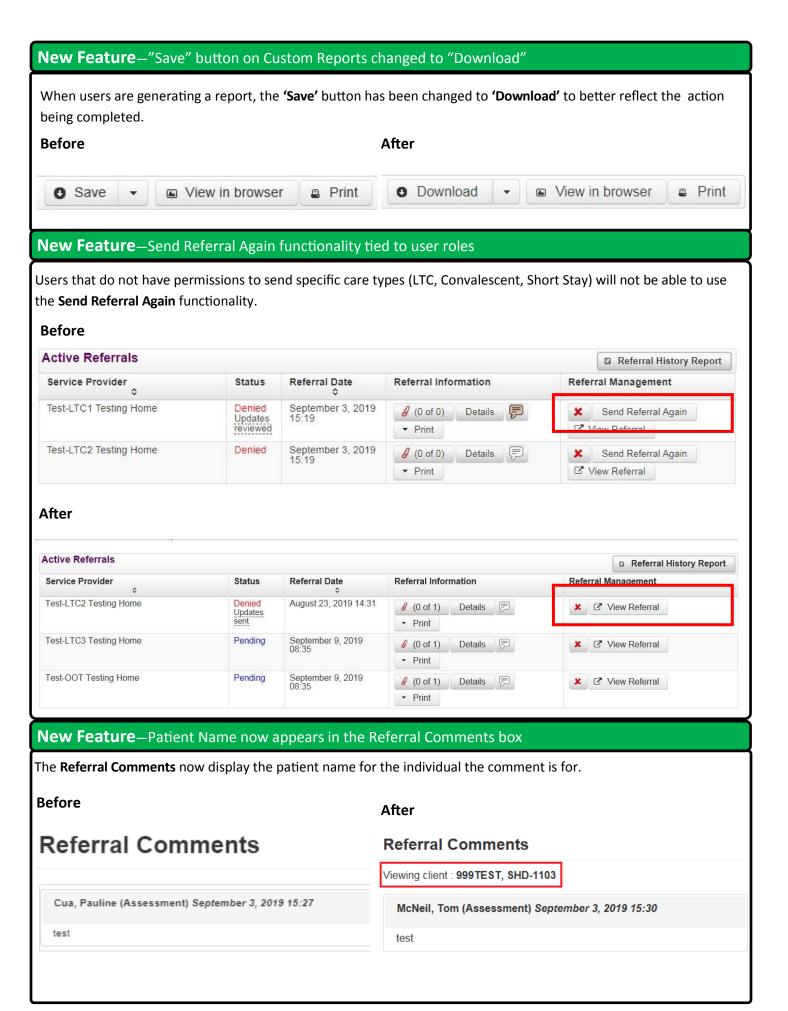
New Feature—Changes to Login Screen Users will notice that the Login Screen has changed in the way it looks. Before After Welcome to Resource Matching & E-mail address or PathWays username Referral (RMAR). Password Welcome to Resource Matching & Referral (RM&R). Log In Version 9.29.1-rc-4

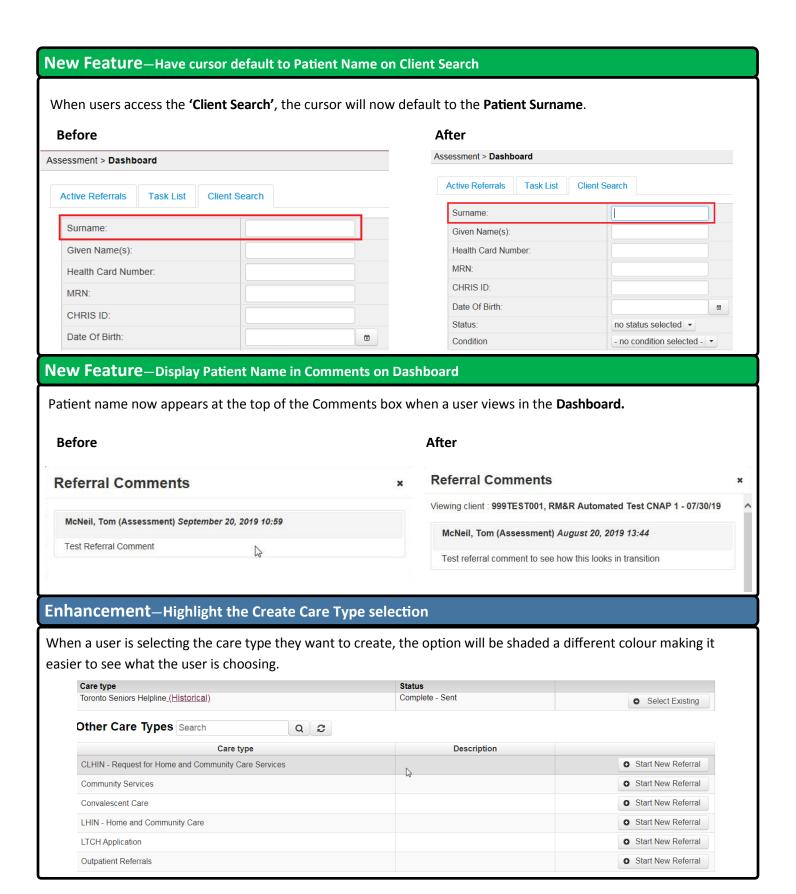
New Feature—Home Page has a different look

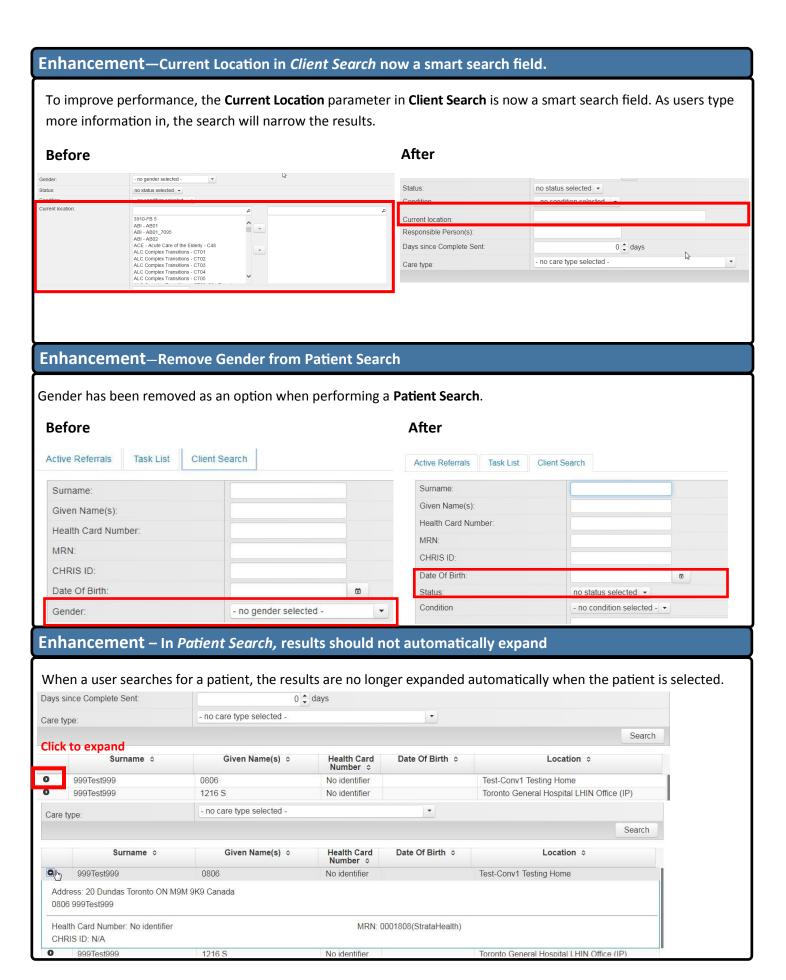
The **Home Screen** has also received an update. The 'Messages' are now located in the upper right corner indicated by the envelope icon. Menu options are streamlined and users can still switch to any other role that they have permissions to access by click on the 'Switch To' text.





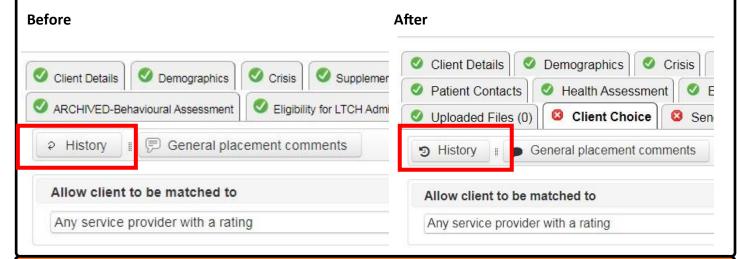






Enhancement – Change the icon of the History button

The icon on the 'History' button in the Client Choice tab has been modified to look less like the 'Refresh' button on the web browser.



Bug Fix- Edit button when Viewing a referral is different between tabs

The 'Edit' button has been moved to the upper right side of all tabs when viewing a referral. The look of the 'Edit' button has also been made consistent throughout.



Bug Fix- Prescription Reports no longer have historical data

When printing a 'Prescription Report', the report will only show the information for the current care type that the user is accessing. Any previous data, or information entered in another Care Type will not be carried over to the new report.



Bug Fix- Current Location will be blank on new LHIN-Home and Community referral

When a user initiates a new **LHIN—Home and Community** referral for a patient that had a previous referral, the **Current Location** field on the **Demographics tab** will be blank. Users are required to add this information before they will be able to proceed with the referral.

